
# **Insulation**Great Britain & Ireland

# Kooltherm® K108 Cavity Board

Partial fill cavity wall insulation



- Premium performance rigid thermoset phenolic insulation thermal conductivity of 0.019 W/mK
- Clear cavity is maintained resists moisture penetration
- Low emissivity foil facings significantly increase the thermal resistance of the cavity
- Unaffected by air infiltration
- Easy to handle and install
- Non-deleterious material







#### **Assumptions**

The U-values in the tables that follow have been calculated using the method detailed in BS EN ISO 6946: 2017 (Building components and building elements. Thermal resistance and thermal transmittance. Calculation methods), and using the conventions set out in BR 443 (Conventions for U-value calculations). They are valid for the constructions shown in the details immediately above each table.

Unless stated otherwise the internal wall finish is taken to be a 3 mm skim coated 12.5 mm plasterboard on dabs.

These U-values are valid for constructions with both a 40 mm and 50 mm clear residual cavity between the outer surface of the insulation and the inner face of the outer masonry leaf.

NB When calculating U-values to BS EN ISO 6946: 2017, the type of wall tie used may change the thickness of insulation required. For cavity widths  $\leq$  125 mm, calculations assume a stainless steel flexible tie with 2.5 ties per m² and a cross-sectional area of 12.50 mm². For cavity widths  $\geq$  125 mm, calculations assume a stainless steel flexible tie with 2.5 ties per m² and a cross-sectional area of 23.4 mm².

NB For the purposes of these calculations the standard of workmanship has been assumed good, and therefore the correction factor for air gaps has been ignored.

NB The figures quoted are for guidance only. A detailed U-value calculation and a condensation risk analysis should be completed for each project.

NB If your construction is different from those specified, and / or to gain a comprehensive U-value calculation along with a condensation risk analysis of your project, please consult the Kingspan Insulation Technical Service Department for assistance (see rear cover).

NB There are potential restrictions placed upon this product which vary dependant on building type, height, construction and location. For guidance regarding the routes to compliance for meeting the fire safety requirements of the Building Regulations / Standards, refer to the relevant Technical Bulletins and links to Government websites at www.kingspaninsulation.co.uk/fireregulations (for GB) or contact technical services at technical@kingspaninsulation.ie (for Ireland).

#### U-value table key

Further information on the applicable notional and area weighted average limiting U-values is available in the relevant geographical documentation:

- Approved Documents L to the Building Regulations for England:
- Approved Documents L to the Building Regulations for Wales;
- Technical Handbooks Section 6 to the Building Standards for Scotland;
- Technical Booklets F1 & F2 to the Building Regulations for Northern Ireland; and
- Technical Guidance Document L (Dwellings) and Technical Guidance Document L (Buildings other than Dwellings) to the Building Regulations for the Republic of Ireland.

#### 10 mm polymer rendered 100 mm dense block outer leaf\* / 100 mm block inner leaf

Internal finish - fair faced blockwork

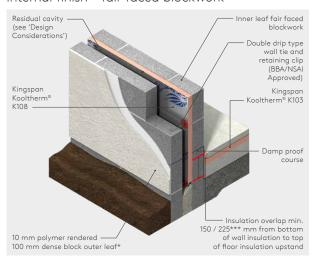


Figure 1

U-values (W/m²K) for various thicknesses of Kingspan Kooltherm® K108					
Insulant thickness	Inner leaf fair faced blockwork density and λ-value (W/mK)				
(mm)	Dense (1.13)	Medium (0.51)	Lightweight (0.15)**	Aerated (0.11)**	
40	0.31	0.30	0.27	0.26	
50	0.27	0.26	0.24	0.23	
60	0.23	0.23	0.21	0.20	
70	0.21	0.20	0.19	0.18	
75	0.20	0.19	0.18	0.18	
80	0.19	0.19	0.17	0.17	
90	0.18	0.17	0.16	0.15	
100	0.16	0.16	0.15	0.14	
110	0.15	0.15	0.14	0.14	
120	0.14	0.14	0.13	0.13	
150	0.13	0.12	0.12	0.12	

- \* Calculations assume dense block outer leaf of λ-value (1.13 W/mK).
- \*\* A 6.6% thermal bridging factor has been assumed for the effect of mortar joints.
- \*\*\* 150 mm applies to the UK and 225 mm to the Republic of Ireland.
- NB Refer to local distributor or Kingspan Insulation price list for current stock and non-stock sizes.

### Internal finish - 3mm skim coated 12.5 mm plasterboard

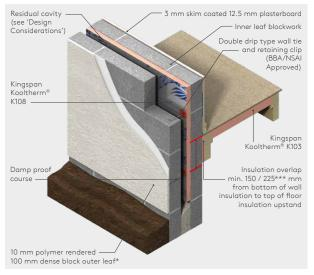


Figure 2

U-values (W/m²K) for various thicknesses of Kingspan Kooltherm® K108				
Insulant	Inner leaf blockwork density and λ-value (W/mK)			
thickness (mm)	Dense (1.13)	Medium (0.51)	Lightweight (0.15)**	Aerated (0.11)**
40	0.29	0.28	0.26	0.25
50	0.25	0.25	0.23	0.22
60	0.22	0.22	0.20	0.20
70	0.20	0.20	0.18	0.18
75	0.19	0.19	0.17	0.17
80	0.19	0.18	0.17	0.16
90	0.17	0.17	0.15	0.15
100	0.16	0.15	0.14	0.14
110	0.15	0.14	0.14	0.13
120	0.14	0.13	0.13	0.12
150	0.12	0.12	0.11	0.11

- $^{\star}$   $\,$  Calculations assume dense block outer leaf of  $\lambda\text{-value}$  (1.13 W/mK).
- \*\* A 6.6% thermal bridging factor has been assumed for the effect of mortar joints.
- \*\*\* 150 mm applies to the UK and 225 mm to the Republic of Ireland.
- NB Refer to local distributor or Kingspan Insulation price list for current stock and non-stock sizes.

#### Internal finish - Kingspan Kooltherm® K118 Insulated Plasterboard

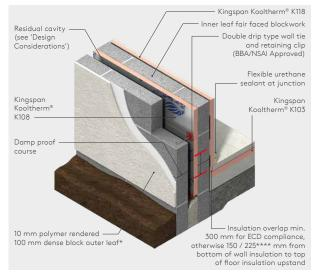


Figure 3

U-values (W/m²K) for 37.5 mm thick Kingspan Kooltherm® K118** and various thicknesses of Kingspan Kooltherm® K108					
Thickness of Kingspan Kooltherm®		Inner leaf blockwork density and $\lambda$ -value (W/mK)			
K108 (mm)	Dense (1.13)	Medium (0.51)	Lightweight (0.15)***	Aerated (0.11)***	
40	0.21	0.20	0.19	0.18	
50	0.19	0.18	0.17	0.17	
60	0.17	0.17	0.16	0.15	
70	0.16	0.15	0.14	0.14	
75	0.15	0.15	0.14	0.14	
80	0.14	0.14	0.13	0.13	
57.5 mm Kingspan Kooltherm® K118**					
50	0.16	0.15	0.14	0.14	
60	0.14	0.14	0.13	0.13	

- \* Calculations assume dense block outer leaf of  $\lambda$ -value (1.13 W/mK).
- \*\* Product thickness = Insulant thickness + 12.5 mm plasterboard.
- \*\*\* A 6.6% thermal bridging factor has been assumed for the effect of mortar joints.
- \*\*\*\* 150 mm applies to the UK and 225 mm to the Republic of Ireland.
- NB Refer to local distributor or Kingspan Insulation price list for current stock and nonstock sizes.

### 102.5 mm brick outer leaf / 100 mm block inner leaf

#### Internal finish - fair faced blockwork

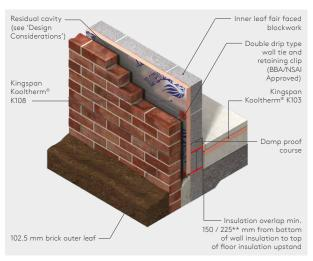


Figure 4

U-values (W/m²K) for various thicknesses of Kingspan Kooltherm® K108				
Insulant	Inner leaf fair faced blockwork density and λ-value (W/mK)			
thickness (mm)	Dense (1.13)	Medium (0.51)	Lightweight (0.15)*	Aerated (0.11)*
40	0.32	0.31	0.27	0.26
50	0.27	0.26	0.24	0.23
60	0.24	0.23	0.21	0.21
70	0.21	0.21	0.19	0.19
75	0.20	0.20	0.18	0.18
80	0.20	0.19	0.17	0.17
90	0.18	0.18	0.16	0.16
100	0.16	0.16	0.15	0.15
110	0.15	0.15	0.14	0.14
120	0.14	0.14	0.13	0.13
150	0.13	0.12	0.12	0.12

- \* A 6.6% thermal bridging factor has been assumed for the effect of mortar joints.
- \*\* 150 mm applies to the UK and 225 mm to the Republic of Ireland.
- NB Refer to local distributor or Kingspan Insulation price list for current stock and nonstock sizes.

### Internal finish - 3 mm skim coated 12.5 mm plasterboard

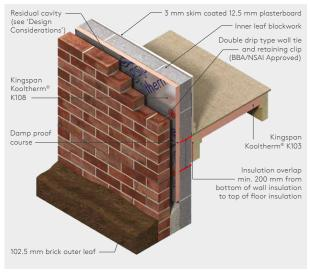


Figure 5

U-values (W/m²K) for various thicknesses of Kingspan Kooltherm® K108					
Insulant	Inner leaf blockwork density and λ-value (W/mK)				
thickness (mm)	Dense (1.13)	Medium (0.51)	Lightweight (0.15)*	Aerated (0.11)*	
40	0.30	0.29	0.26	0.25	
50	0.26	0.25	0.23	0.22	
60	0.23	0.22	0.20	0.20	
70	0.20	0.20	0.18	0.18	
75	0.19	0.19	0.18	0.17	
80	0.19	0.18	0.17	0.16	
90	0.17	0.17	0.15	0.15	
100	0.16	0.16	0.15	0.14	
110	0.15	0.14	0.14	0.13	
120	0.14	0.13	0.13	0.13	
150	0.12	0.12	0.12	0.11	

<sup>\*</sup> A 6.6% thermal bridging factor has been assumed for the effect of mortar joints.

NB Refer to local distributor or Kingspan Insulation price list for current stock and non-stock sizes.

#### Internal finish - Kingspan Kooltherm® K118

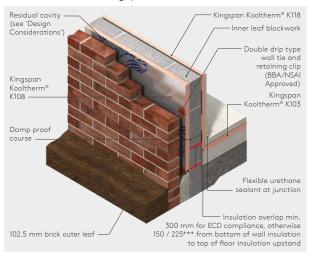


Figure 6

U-values (W/m²K) for 37.5 mm thick Kingspan Kooltherm® K118* and various thicknesses of Kingspan Kooltherm® K108				
Thickness of Kingspan Kooltherm®	Inner leaf blockwork density and \(\lambda\)-value (W/mK)			
K108 (mm)	Dense (1.13)	Medium (0.51)	Lightweight (0.15)**	Aerated (0.11)**
40	0.21	0.20	0.19	0.18
50	0.19	0.18	0.17	0.17
60	0.17	0.17	0.16	0.15
70	0.16	0.15	0.15	0.14
75	0.15	0.15	0.14	0.14
80	0.14	0.14	0.14	0.13
57.5 mm Kingspan Kooltherm® K118*				
50	0.16	0.15	0.15	0.14
60	0.14	0.14	0.14	0.13

<sup>\*</sup> Product thickness = insulant thickness + 12.5 mm plasterboard.

 $<sup>^{\</sup>star\star}~$  A 6.6% thermal bridging factor has been assumed for the effect of mortar joints.

<sup>\*\*\* 150</sup> mm applies to the UK and 225 mm to the Republic of Ireland.

NB Refer to local distributor or Kingspan Insulation price list for current stock and non-

### Design considerations

#### Heat loss and linear thermal bridging

#### Basic principles

Linear thermal bridging describes the additional heat losses or gains that occur at junctions between elements e.g. where a cavity wall meets the ground or intermediate floor, or at junctions around openings in the building fabric where the thermal insulation layer is discontinuous e.g. sills, jambs and lintels.

Interruptions within the insulation layer by materials with poorer insulating properties can result in a thermal bridge, which in turn can lead to problems of internal surface condensation and mould growth, especially if there is a drop in surface temperature.

The heat flow at these junctions and opening locations, over and above that through the adjoining plane elements, is the linear thermal transmittance of the thermal bridge: measured in W/mK; referred to as a 'psi-value'; and expressed as a ' $\psi$ -value'.

The lower the  $\psi$ -value, the better the performance.  $\psi$ -values are taken into account in the calculation methodologies e.g. the Standard Assessment Procedure (SAP) that are used to assess the operational  $\mathrm{CO}_2$  emissions and, where applicable, the fabric energy efficiency of buildings, primary energy or delivered energy rates.

 $\psi\text{-values}$  can comprise either, or a combination of, calculated and assumed values.

Approved details, such as the Acceptable Construction Details (Republic of Ireland) can uplift performance to provide a clear starting point towards achieving compliance, but can be limited in scope and applicability. The greatest opportunity for mitigating the impact of linear thermal bridges can come from following accurately 'modelled' details that take into account the following design considerations.

#### Reducing linear thermal bridging

Detailing at junctions to minimise the effects of thermal bridging and the associated risk of condensation or mould growth is important and there are some simple design considerations that can be adopted to help mitigate the risks and to reduce heat losses.

Care is required to ensure continuation of insulation wherever possible for best thermal performance. Where this is not possible, insulation layers should be overlapped and ideally, insulation material introduced between. In a standard cavity wall-to-ground floor junction the main linear thermal bridge is the inner leaf of masonry. This linear thermal bridge can be reduced by increasing the distance that the heat has to travel through the inner leaf of masonry. This can be achieved by means of overlapping the partial fill cavity wall insulation and the floor insulation. The key factor is the distance between the bottom of the cavity wall insulation and the top of the floor insulation (including any perimeter insulation upstand).

- In order to minimise cold bridging at the edge of ground floors, the distance between the top surface of the floor insulation or perimeter insulation upstand, and the bottom of the wall insulation must be a minimum of 150 / 225\* mm for a concrete floor (see Figures 1 & 4) and 200 mm for a suspended timber floor (see Figures 2 & 5). The further appropriate wall insulation extends past the floor insulation, the better the thermal performance of the junction between the wall and the floor.
  - \* 150 mm applies to the UK and 225 mm to the Republic of Ireland.
- Perimeter upstand insulation is extremely important for minimising heat losses from the junction with external walls. This helps to increase the path of heat flow and therefore helps reduce losses through the junction. Omitting this, or using a poorer performance insulation for this purpose, can increase these losses.
- Using better thermal performance 'lightweight' aggregate blockwork on the inner leaf in adjacency to the junction with the floor can also assist with assuring lower heat losses from the junction.
- An internal lining of insulation on the warm side of the construction such as Kingspan Kooltherm® K118 Insulated Plasterboard, can also help to reduce heat losses.
- Prevention of thermal bridging should be considered when designing sills, jambs and lintels.
- Heat-loss from junctions around window or door openings can be further reduced by insulating the reveal. The key factor is the thermal resistance (R-value) of the insulation layer. Reveals should be designed to accommodate a minimal thickness of Kingspan Kooltherm® K118.
- For junctions between the external walls and roof constructions, continuity and overlap of insulation layers is the key to minimising heat losses from the junctions. Refer to Kingspan Kooltherm® K107 Pitched Roof Board literature for further design considerations.

For further advice on details to reduce linear thermal bridging please contact the Kingspan Insulation Technical Service Department (see rear cover for details).

### Environmental impact & responsible sourcing

#### Environmental Product Declaration

An Environmental Product Declaration (EPD), certified by BRE Global to the BRE Environmental Profiles 2013 Product Category Rules for Type III environmental product declaration of construction products to EN 15804: 2012 + A1: 2013 (Sustainability of construction works. Environmental product declarations. Core rules for the product category of construction products), has been created for Kingspan Kooltherm® K108 produced at Kingspan Insulation's Pembridge, Herefordshire manufacturing facility.

#### Responsible sourcing

Kingspan Kooltherm® K108 produced at Kingspan Insulation's Pembridge, Herefordshire manufacturing facility is certified to ISO 14001: 2015.

NB The above information is correct at the time of writing. Please confirm at the point of need by visiting the **Kingspan Insulation website** from which a copy of Kingspan Insulation's certificates can be obtained.

### Design considerations

#### Sustainability & responsibility

Kingspan Insulation has a long-term commitment to sustainability and responsibility: as a manufacturer and supplier of insulation products; as an employer; as a substantial landholder; and as a key member of its neighbouring communities.

A report covering the sustainability and responsibility of Kingspan Insulation Ltd's British operations at its Pembridge, Herefordshire and Selby, North Yorkshire manufacturing facilities is available upon request from literature@kingspaninsulation.co.uk.

#### Specification clause

Kingspan Kooltherm® K108 should be described in specifications as:-

The cavity wall insulation shall be Kingspan Kooltherm® K108 Cavity Board\_\_\_\_ mm thick: comprising a premium performance fibre-free rigid thermoset phenolic insulation core faced on both sides with a low emissivity composite foil facing. The product shall have a thermal conductivity of 0.019 W/mK. The product shall be manufactured: under a management system certified to ISO 9001: 2015, ISO 14001: 2015, ISO 45001: 2018 and ISO 50001: 2018; by Kingspan Insulation Limited; and installed in accordance with the instructions issued by them.

#### Product classifications

#### Uniclass UK

Pr\_25\_71\_63\_59 Phenolic Foam Boards Pr\_80\_77\_76\_62 Phenolic Foam Insulation

#### CAWS

H92\_776 Thermal Insulation (Architecture)
F130\_155 Partial fill cavity insulation (Landscape, Architecture)
F130\_12 Partial fill cavity insulation (Small works)

Details also available at the NBS Source.

#### Building Information Modelling (BIM)

BIM objects for Kingspan Kooltherm® K108 can be downloaded using the Kingspan BIM Designer Software Tool available at www.kingspaninsulation.co.uk/K108.

#### Design standards

The following should be consulted regarding the construction of insulated cavity walls:

- BS / I.S. EN 845-1: 2013 + A1: 2016 (Specification for ancillary components of masonry. Wall ties, tension straps, hangers and brackets);
- BS EN 1996-1-1: 2005 + A1: 2012 (Eurocode 6. Design of masonry structures General rules for reinforced and unreinforced masonry structures) / I.S. EN 1996-1-1: 2005 + A1: 2012 (Eurocode 6 Design of masonry structures Part 1-1: General rules for reinforced and unreinforced masonry structures);

- BS EN 1996-2: 2006 (Eurocode 6. Design of masonry structures. Design considerations, selection of materials and execution of masonry) / I.S. EN 1996-2: 2006 (Eurocode 6 Design of masonry structures Part 2: Design considerations, selection of materials and execution of masonry);
- BS EN 1996-3: 2006 (Eurocode 6. Design of masonry structures - Simplified calculation methods for unreinforced masonry structures) / I.S. EN 1996-3: 2006 (Eurocode 6 - Design of masonry structures - Part 3: Simplified calculation methods for unreinforced masonry structures); and
- PD 6697: 2019 (Recommendations for the design of masonry structures to BS EN 1996-1-1 and BS EN 1996-2).

#### Residual cavity width

Uk

A minimum 25 mm residual cavity width is recommended between the insulation and the outer leaf for wall heights up to 12 metres. A minimum 50 mm residual cavity width is recommended for wall heights greater than 12 metres and up to and including 25 metres. For further details please refer to current BBA Certificate 16/5299.

The NHBC normally requires a 50 mm residual cavity width in areas of severe exposure to wind driven rain (exposure zone 3) and a minimum 75 mm residual cavity width in areas of very severe exposure to wind driven rain (exposure zone 4), where nominal standards of tolerance and workmanship are accepted.

#### Ireland

A minimum 40 mm residual cavity width is recommended for wall heights up to 12 m. For buildings over 12 m and up to 25 m in height, the exposure factor must not exceed 120, calculated in accordance with IS EN 1996-3: 2006, with masonry or concrete inner and outer leaves and using the Irish Map of Driving Rain Index. Otherwise a min. 50 mm residual cavity must be retained.

#### Wall ties

Wall ties should have a retaining clip for securing the insulant to the masonry plane and be of a double drip type. Ideally they should be BBA / NSAI approved and conform to BS / I.S. EN 845-1: 2013 + A1: 2016, BS / I.S. EN 1996-1-1: 2005 + A1: 2012, BS EN 1996-2: 2006, BS / I.S. EN 1996-3: 2006 and PD 6697: 2019.

#### Lightning protection

Building designers should give consideration to the requirements of BS / I.S. EN 62305: 2011 (Protection a gainst lightning).

### Sitework

#### Fixing details

- Kingspan Kooltherm® K108 is normally held in position by the wall ties used to tie the two skins of masonry together.
- Wall ties should include a retaining disc / clip and be of the double drip type, installed drip downward.
- For a solid concrete ground floor the first row of wall ties are installed in the inner leaf at 600 mm horizontal centres a minimum of one course of blockwork below the damp proof course or 150 mm (for the UK) and 225 mm (for the Republic of Ireland) below the top surface of the ground floor perimeter insulation upstand (see 'Linear thermal bridging at wall to floor junctions'), whichever is the lower.
- For a suspended timber floor the first row of wall ties are installed in the inner leaf at 600 mm horizontal centres a minimum of 200 mm below the top surface of the ground floor perimeter insulation upstand (see 'Linear thermal bridging at wall to floor junctions').
- Continue constructing the inner leaf up to the next wall tie course (450 mm above the first - usually 2 block courses).
- The next course of wall ties is positioned at the usual 900 mm horizontal centres in the UK and 750 mm horizontal centres in Ireland.
- The next course of blockwork is installed to secure the ties.
- The first row of insulation boards should now be installed between the two rows of wall ties, ensuring each insulation board is retained tight against the inner leaf and joints are lightly butted.
- Each board should be secured at a minimum of three points. Additional ties may also be required to satisfy the structural requirements of BS / I.S. EN 845-1: 2013 + A1: 2016, BS / I.S. EN 1996-1-1: 2005 + A1: 2012, BS / I.S. EN 1996-2: 2006, BS / I.S. EN 1996-3: 2006, PD 6697: 2019 and / or to ensure adequate retention of boards or cut pieces.
- The outer leaf is then built up to the level of the top of the boards and the process is repeated.
- When insulating a gable, insulation boards should be continued 250 mm beyond the height of the top storey ceiling and a cavity tray installed above the insulation.

#### Excess mortar

- After raising each section of inner leaf, before installation of the insulation board, excess mortar should be removed and mortar droppings cleaned from exposed edges of the installed insulation boards.
- Use of a cavity batten or cavity board is recommended to protect board edges and maintain a clear cavity (see Figures 7 & 8 or refer to BBA Certificate 16/5299).

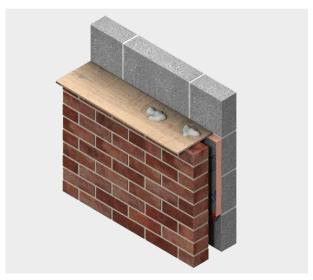


Figure 7: Use of a cavity board to protect the cavity and insulation board top edge




Figure 8: Use of a cavity batten to protect the cavity

### Sitework

#### General

#### Cutting

- Cutting should be carried out either by using a fine toothed saw, or by scoring with a sharp knife, snapping the board over a straight edge and then cutting the facing on the other side.
- Ensure accurate trimming to achieve close butting joints and continuity of insulation.

#### Daily working practice

At the completion of each day's work, or whenever work is interrupted for extended periods of time, board edges and joints should be protected from inclement weather.

#### **Availability**

 Kingspan Kooltherm® K108 is available through specialist insulation distributors and selected builders' merchants throughout the UK and Ireland.

#### Packaging and storage

- The polyethylene packaging of Kingspan Insulation products, which is recyclable, should not be considered adequate for outdoor protection.
- Ideally, boards should be stored inside a building. If, however, outside storage cannot be avoided, then the boards should be stacked clear of the ground and covered with an opaque polythene sheet or weatherproof tarpaulin. Boards that have been allowed to get wet should not be used.

#### Health and Safety

- Kingspan Insulation products are chemically inert and safe to use.
- A Safety Information Data Sheet for this product is available from the Kingspan Insulation website www.kingspaninsulation.co.uk/safety or www.kingspaninsulation.ie/safety.

Please note that the reflective surfaces on this product are designed to enhance its thermal performance. As such, they will reflect light as well as heat, including ultraviolet light. Therefore, if this product is being installed during very bright or sunny weather, it is advisable to wear UV protective sunglasses or goggles, and if the skin is exposed for a significant period of time, to protect the bare skin with a UV block sun cream.

The reflective facings used on this product can be slippery when wet. Therefore, it is recommended that any excess material should be contained to avoid a slip hazard.

Warning - do not stand on or otherwise support your weight on this product unless it is fully supported by a load bearing surface.

### Product details

#### The facings

Kingspan Kooltherm® K108 is faced on both sides with a low emissivity composite foil, autohesively bonded to the insulation core during manufacture. This reflective, low emissivity surface improves the thermal resistance of any unventilated cavity adjacent to the board.

#### The core

The core of Kingspan Kooltherm® K108 is a premium performance fibre-free rigid thermoset phenolic insulant.



BBA APPROVAL INSPECTION TESTING

#### Standards & approvals

Kingspan Kooltherm® K108 is manufactured to the highest standards under a management system certified to ISO 9001: 2015 (Quality management systems), ISO 14001: 2015 (Environmental management systems), ISO 45001: 2018 (Occupational health and safety management systems) and ISO 50001: 2018 (Energy management systems).

The use of Kingspan Kooltherm® K108 produced at Kingspan Insulation's Pembridge, Herefordshire manufacturing facility (in thicknesses of 25 - 140 mm) is covered by BBA Certificate 16/5299.

#### Standard dimensions

Kingspan Kooltherm® K108 is available in the following standard size(s):

Nominal dimension		Availability
Length	(m)	1.2
Width	(m)	0.45
Insulant Thickness	(mm)	Refer to local distributor or Kingspan Insulation price list for current stock and non-stock sizes.

#### Compressive strength

The compressive strength of Kingspan Kooltherm® K108 typically exceeds 100 kPa when tested to BS EN 826: 2013 (Thermal insulating products for building applications. Determination of compression behaviour).

#### Durability

If correctly installed, Kingspan Kooltherm® K108 can have an indefinite life. Its durability depends on the supporting structure and the conditions of its use.

#### Resistance to solvents, fungi & rodents

The insulation core is resistant to short-term contact with petrol and with most dilute acids, alkalis and mineral oils. However, it is recommended that any spills be cleaned off fully before the boards are installed. Ensure that safe methods of cleaning are used, as recommended by suppliers of the spilt liquid. The insulation core is not resistant to some solvent-based adhesive systems, particularly those containing methyl ethyl ketone. Adhesives containing such solvents should not be used in association with this product. Damaged boards or boards that have been in contact with harsh solvents or acids should not be used.

The insulation core and facings used in the manufacture of Kingspan Kooltherm® K108 resist attack by mould and microbial growth and do not provide any food value to vermin.

#### Fire performance

There are potential restrictions placed upon this product which vary dependant on building type, height, construction and location. For guidance regarding the routes to compliance for meeting the fire safety requirements of the Building Regulations / Standards, refer to the relevant Technical Bulletins and links to Government websites at www.kingspaninsulation.co.uk/fireregulations (for GB) or contact technical services at technical@kingspaninsulation.ie (for Ireland).

Under System 4 AVCP, Kingspan Kooltherm® K108 has a Euroclass rating of F.

Further details of the fire performance of Kingspan Insulation products may be obtained from the Kingspan Insulation Technical Service Department (see rear cover).

### Product details

#### Thermal properties

The λ-values and R-values detailed below are quoted in accordance with BS EN 13166: 2012 + A2: 2016 (Thermal insulation products for buildings. Factory made phenolic foam (PF) products. Specification).

#### Thermal conductivity

The boards achieve a thermal conductivity ( $\lambda$ -value) of 0.019 W/mK.

#### Thermal resistance

Thermal resistance (R-value) varies with thickness and is calculated by dividing the thickness of the board (expressed in metres) by its thermal conductivity. The resulting number is rounded down to the nearest 0.05 (m²K/W).

Insulant thickness (mm)	Thermal resistance (m²K/W)
40	2.10
50	2.60
60	3.15
70	3.65
75	3.90
80	4.20
90	4.70
100	5.25
110	5.75
120	6.30
150	7.85

NB Refer to local distributor or Kingspan Insulation price list for current stock and non-stock sizes.

### Contact details

#### Great Britain

Kingspan Insulation Ltd

Pembridge | Leominster Herefordshire | HR6 9LA

T: +44 (0) 1544 388 601

E: info@kingspaninsulation.co.uk

www.kingspaninsulation.co.uk

For individual department contact details please visit www.kingspaninsulation.co.uk/contact

#### Ireland

Kingspan Insulation Ltd
Castleblayney | County Monaghan

T: +353 (0) 42 979 5000

E: info@kingspaninsulation.ie

www.kingspaninsulation.ie

For individual department contact details please visit www.kingspaninsulation.com/ie/contact



For the most up-to-date version of this manual please scan or click <u>here</u>.

To access pre-existing product information or information relating to previously sold/discontinued products please email literature@kingspaninsulation.co.uk.

The information contained in this brochure is believed to be correct at the date of publication. Kingspan Insulation Limited ("Kingspan Insulation") reserves the right to alter or amend the product specifications without notice due to continuous improvement commitments. There may also be relevant changes between publications with regard to legislation, or other developments affecting the accuracy of the information contained in this brochure. Product thicknesses shown in this document should not be taken as being available ex-stack and reference should be made to the current Kingspan Insulation price-list or advice sought from Kingspan Insulation's Customer Service Department. The information, technical details and fixing instructions etc. included in this literature are given in good faith and apply to uses described. Kingspan Insulation does not accept responsibility for issues arising from using products in applications different from those described within this brochure or failure to correctly follow the information or instructions as described within this brochure. Recommendations for use should be verified with a suitable expert or professional for suitability and compliance with actual requirements, specifications and any applicable laws and regulations. For other applications or conditions of use, Kingspan Insulation offers a technical advisory service (see above for contact details), the advice of which should be sought for uses of Kingspan Insulation products that are not specifically described herein. Please check that your copy of this literature is current by contacting the Kingspan Insulation Marketing Department.

 $\@$  Kingspan, Kooltherm and the Lion Device are Registered Trademarks of the Kingspan Group plc in the UK, Ireland and other countries. All rights reserved.

Registered in England & Wales, No. 01882722. Registered Office: Pembridge, Leominster, Herefordshire HR6 9LA UK. VAT GB428602456.

Registered in Ireland, No. 54621. Registered Office: Bree Industrial Estate, Castleblayney, Co. Monaghan, Ireland. VAT IE45750691.

